

Model No.:GN15A

Document Number: GNA003N Revision:02 Page 1 of 7

Specifications for GN15A 1.5V LR6 AA size

Alkaline Battery

Revision History

Revision No.	Justification	Issue Date
0	New released	Aug 3, 2010
1	Revised section 6 & 7 note 1	Sep 14, 2011
2	Revised section 5.2	Apr 16, 2012



Model No.:GN15A

Document Number: GNA003N Revision:02 Page 2 of 7

1. APPLICABILITY

This specification is applicable to GP Super Alkaline Cell, GN15A(No mercury added).

2. GENERAL

2.1 Type designation : LR6 (IEC/JIS), 15A (ANSI)

2.2 Nominal voltage : 1.5V

2.3 Shape and dimension : Refer to Drawing 1.

2.4 Typical weight : 24g
2.5 Warranty period : 36 months
2.6 Jacket : Foil jacket

3. APPEARANCE

There shall be no dirt, scratch or deformation detrimental to practical service in appearance.

4. CELL VOLTAGE

4.1 Test method

Method of sampling : MIL-STD-105E level II single sampling normal inspection.

Voltmeter : Digital Voltmeter (DVM) with the precision of 1mV (internal resistance

not less than 1 Megohm)

Test temperature : 20±2°C

4.2 Off Load Voltage

At shipping	12 months after manufactured
1.50-1.65V	1.50-1.65V

4.3 On Load Voltage

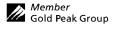
Initial	12 months after manufactured
Above 1.40V	Above 1.35V

Load resistance : 3.9 ohm \pm 0.5% (measure time : 0.3 seconds)

5. SERVICE OUTPUT

5.1 Test method

- (1) The resistance of external discharge circuit shall be as specified plus or minus 0.5%.
- (2) The duration of discharge time periods shall be as specified plus or minus 1%.
- (3) Storage shall be at 20±2°C, 65±20%RH and discharge tests shall be at 20±2°C, 65±20%RH.



GP Batteries

Product Specifications

Model No.: GN15A

Document Number: GNA003N Revision:02 Page 3 of 7

5.2 Service Life

	Test Mode	Application	Standard	Initial	Initial	12 months storage at 20°C
				(Nominal)	(Minimum)	(Nominal)
	43Ω4H/D (EPV=0.9V)	Transistor radio s	IEC/ANSI	90H	88H	89H
	3.9Ω1H/D (EPV=0.8V)	Motor/toy	IEC/ANSI	7.2H	7.0H	7.0H
	10Ω1H/D (EPV=0.9V)	Tape recorders	IEC/ANSI	19.2H	18.6H	18.6H
	24Ω15s/M, 8h/D (EPV=0.9V)	Remote control	IEC	42H	40H	41H
20±2°C	250mA 1H/D (EDV:0.9V)	Electronic Games, Compact Disks & Mini Disks	ANSI	6.4H	6.2H	6.0H
Service life at	1000mA 10s on, 50s off 1H/D (EPV=0.9V)	Photo flash	IEC/ANSI	420 pluses	370 pluses	320 pluses
Service	5W/0.65W 2s/28s, 5M/H (EPV=1.05V	Digital camera	IEC/ANSI	70 pluses	55 pluses	45 pluses
	1000mA 24H/D (EPV=1.0V)	Reference	Reference test		20M	24.7M
	10Ω continuous (EPV=0.9V)	Reference test		19.0H	18.2H	18.4H
	3.9Ω continuous Reference test (EPV=0.8V)		6.1H	5.1H	5.1H	

s: second M: minute H: hour D: day EPV: end point voltage

- 5.3 Operating temperature: -20°C to 54°C (65±20%RH)
- 5.4 Storage temperature: -30°C to 30°C (65±20%RH)

^{*}The initial discharge test shall commence within 30 days of manufacture. During this period, the cells shall be stored under room temperature conditions. (20±2°C and 65±20% relative humidity)



Model No.:GN15A

Document Number: GNA003N Revision:02 Page 4 of 7

6. ELECTROLYTE LEAKAGE

	Test Items	Test Conditions	Requirements
6.1	Arrival at warehouse	Within two months after shipping	There shall be no
6.2	Long term storage	After storing for 12 months at 20 ±15°C, 65±20%RH	leakage observed with naked eye and no bulging
6.3	High Temperature	Test specimens shall be kept standing at 45±2°C and below 70% RH or less for 30days	or deformation of batteries in excess of dimensions on shown in
6.4	Over-discharge	10 Ohm continuously discharge down to 0.6V at 20±2°C, 65±20%RH	the Drawing 1

7. QUALITY ASSURANCE

DESCRIPTION	SAMPLING PLAN
Battery dimensions	0.65% (Note 5)
Appearance	1.0% (Note 5)
Off load voltage	0.65% (Note 5)
On load voltage	1.0% (Note 5)
Service output	Note 1 (Note 5)
Leakage 6.1	0.65% (Note 2 & 5)
6.2	Note 3
6.3	Note 4
6.4	Note 4

Note 1: Acceptance / rejection in accordance with IEC publication 60086-1 (2011), Sub-clause 5.3.

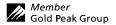
- Test nine batteries.
 - 2) Calculate the average without the exclusion of any result.
 - 3) If this average is equal to or greater than the specified figure and no more than one battery has a service output of less than 80% of the specified figure, the batteries are considered to conform for service output.
 - 4) If this average is less than the specified figure and/or more than one battery has a service output of less than 80% of the specified figure, repeat the test on another sample of nine batteries and calculate the average as previously.
 - 5) If the average of this second test is equal to or greater than the specified figure and no more than one battery has a service output of less than 80% of the specified figure, the batteries are considered to conform for service output.
 - 6) If the average of second test is less than the specified figure and/or more than one battery has a service output of less than 80% of the specified figure, the batteries are considered not to conform and no further testing is permitted.
- Note 2: Leakage on arrival at warehouse is within two months after shipping.
- Note 3: Sample size : n=20

Judgement : Ac=1 Re=2

Note 4: Sample size :n=20

Judgement :Ac=0, Re=1

Note 5: AQL General Inspection level II, single sampling plan.



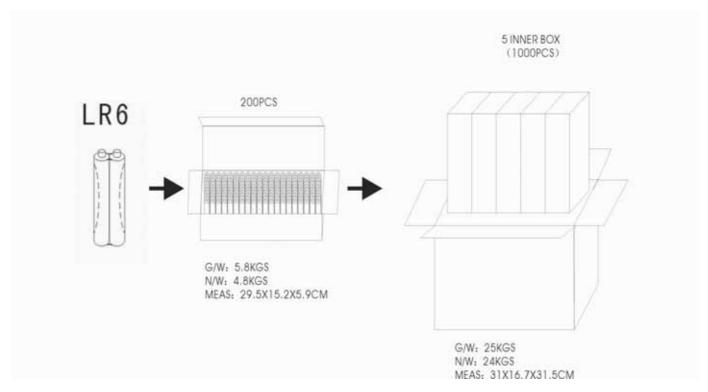
GP Batteries

Product Specifications

Model No.: GN15A

Document Number: GNA003N Revision:02 Page 5 of 7

8. NORMAL PACKAGING (REFERENCE ONLY)



^{*}Special packaging shall be a form agreed by both parties.



Model No.:GN15A

Document Number: GNA003N Revision:02 Page 6 of 7

Precaution & Handling

- 1. Do not attempt to take batteries apart or subject them to pressure or impact. Heat may be generated or fire may result. The alkaline electrolyte is harmful to eyes and skin, and it may damage clothing upon contact.
- 2. Keep away from children. If swallowed, contact a physician at once.
- 3. Do not mix GP batteries with other battery brands or batteries of a different chemistry such as alkaline and zinc carbon.
- 4. Do not short circuit batteries, permanent damage to batteries may result.
- 5. Do not incinerate or mutilate batteries, may burst or release toxic material.
- 6. Do not solder directly to cells or batteries.
- 7. Store batteries in a cool dry place.
- 8. If find any noise, excessive temperature or leakage from a battery, please stop its use.
- 9. When not using a battery, disconnect it from the device.
- 10. Do not mix new batteries in use with semi-used batteries.
- 11. When find battery power down during use, please switch off the device and take batteries out.
- 12. Never put a battery into water or seawater.
- 13. Do not recharge batteries.

Storage

- 1. Store in a cool, dry place before use.
- 2. Do not keep batteries at temperature of 30°C or above.
- 3. Do not keep batteries at relative humidity of 75% or above.

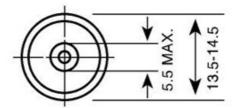
GP Batteries

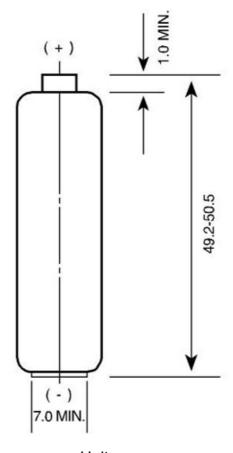
Product Specifications

Model No.: GN15A

Document Number: GNA003N

Revision:02 Drawing 1 Page 7 of 7





Unit: mm